



F00RJ01692 Injector Valve Assembly Technical File

1.4.F00RJ01692 Injector Valve Assembly's Quality Control......7 1.6.F00RJ01692 Injector Valve Assembly's Packing List. 2.F00RJ01692-Injector Valve Assembly Technical Support 2.3.F00RJ01692 Valve assembly Technical Support Obtaining Methods. 3.2.F00RJ01692 Valve assembly's Main Sales Market. 3.3.F00RJ01692 Valve assembly's Declaration Requirements11 3.4.F00RJ01692 Valve Assembly's Shipping Ways 11 3.6.F00RJ01692 Valve Assembly's Logistics Time for Destination Out of China's Areas...... 11 4.F00RJ01692 Valve Assembly's Storage Standard 13 5.2. Sales-men's Contact Information...... 14

. Trians. Trians.

F00RJ01692 Injector Valve Assembly Technical File SHADATT SHERNE

SHIDAT

SPARSE

SHERRY SHERRY

1. F00RJ01692 Injector Valve Assembly's Introduction

SPARSON

SHUDATT

SHUDDER 1.1.F00RJ01692 Injector Valve Assembly's Basic Information

SPREAT SPREAT

Title	China made brand new fuel injector valve assembly F00RJ01692
SKU1	G1S8F00RJ01692
SKU2	G1L10F00RJ01692/G1L10F00RJ01692
SKU3	G1N1F00RJ01692/N10000B2BJ01692
SKU4 S	G1F2F00RJ01692/F20000B2BJ01692

njector Part Number	Car Model	OE Number	OE Number
	FAW	1112010B470-0000	
0 445 120 081	WUXI SIDA DIESEL ENGINE	1112010 470	
0 445 120 107	WEICHAI POWER CO.LTD.	13035011	
0 445 120 129	WEICHAI POWER CO.LTD.	612600080611 612600080	
0 445 120 130	WEICHAI POWER CO.LTD.	612600080618	
0 445 120 149	WEICHAI POWER CO.LTD.	612600080611	
0 445 120 150	WEICHAI POWER CO.LTD.	13024966	
0 445 120 153	KAMAZ	201149061	004510411120349088
0 445 120 163	YUCHAI MACHINERY	G5A00 1112100 A38	
0 445 120 169	WEICHAI POWER CO.LTD.	612600080 924	
0 445 120 170	WEICHAI POWER CO.LTD.	612600080618	
0 445 120 191	WEICHAI POWER CO.LTD.	13034027	
0 445 120 200	WEICHAI POWER CO.LTD.	612600080972	
0 445 120 213	WEICHAI POWER CO.LTD.	612600080611	
0 445 120 214	WEICHAI POWER CO.LTD.	612600080924	
0 445 120 222	WEICHAI POWER CO.LTD.	612600080964	
0 445 120 224	WEICHAI POWER CO.LTD.	612600080618	
0 445 120 226	YUCHAI MACHINERY	G6A00-1112100-A38	
0 445 120 227	WEICHAI POWER CO.LTD.	612600080977	

<u>SHUMATT</u>	Shenzhen Shuma	Ltd	
0 445 120 228	WEICHAI POWER CO.LTD.	612600080978	
0 445 120 244	WEICHAI POWER CO.LTD.	13024966	
0 445 120 260	WEICHAI POWER CO.LTD.	13034028	
0 445 120 324	FAW	1112010-440-0000	
0 445 120 331	FAW	1112010-470-0000BL	
0 445 120 343	WEICHAI POWER CO.LTD.	612640080031	
0 445 120 344	WEICHAI POWER CO.LTD.	612640080022	
0 445 120 357	SINOTRUK (CNHTC)	VG1034080002	
0 445 120 379	YUCHAI MACHINERY	A2000-1112100-A38	
0 445 120 380	YUCHAI MACHINERY	J2000-1112100-A38	
0 445 120 410	YUCHAI MACHINERY	E4700-1112100-A38	
0 445 120 459	WEICHAI POWER CO.LTD.	13074417	
0 445 120 468			
0 445 120 530			
0 445 120 533			

STUDIST STATIST SPLEIST 15000 NUMER C C. S. S. S. 519-²⁰⁸ Starte SA DE $\oplus^{(i)}$ SPAINST $\leq \lambda^{(i)}$ SPREEDING SPRINT SPREEDENT SH^{ITE} 43.³⁰⁸ $\phi^{(i)}$ SPUTORI SPREAM :19.375⁹ 512.005 SPACE STREET 51^{0,303} $\varphi_{i}^{(j)}$ SHUMPT SPERMEN Steller? SALES st¹⁵⁰⁾ $\wp_{i}^{(0)}$ SPURFI $\varphi_{i}^{(0)}$ SPREEMET SPURAT SPUDA SPUDAT SPREED SPADIST SPERMIT SPERAT 30.500 - SPUTT SP. SP. $\otimes^{[0]}$ SPLEETT SPIERC SPREER SPECTORS SHITTER 519-208 -98³⁰⁶ 38-²⁰¹ $\otimes^{[0]}$ SPARENT STATIST REARING SPLEISTE SPREAT STRUEDT SPREED SPREEDST SPATIST SPREAT SPREAT $\phi^{(0)}$. 18²⁵ and ^{and a} . with and the and ^{aff}

Mob/Whatsapp: +86 13410541523 Email : <u>ruby@shumatt.com</u> © 2022 Shenzhen Shumatt Technology Co., Ltd



SPARST

93.⁹⁰

 $\mathscr{D}^{\mathbb{Q}}$

(2) F00RJ01692 Injector Valve Assembly's Application for Injectors' Part Number

Injector Series	Injector Part Number	System Pressure	Re-manufactured Part Number	System Pressure	Universal Number	System Pressure	Universal Number	System Pressure
CRIN2-16	0 445 120 081	1600						
CRIN2-16	0 445 120 107	1600						
CRIN2-16	0 445 120 129	1600						
CRIN2-16	0 445 120 130				0 445 120 222	1600		
CRIN2-16	0 445 120 149		0 986 AD1 007		0 445 120 213	1600		
CRIN2-16	0 445 120 150				0 445 120 244	1600		
CRIN2-16	0 445 120 153	1600						
CRIN2-16	0 445 120 163	1600	0 986 AD1 039	1600	0 445 120 226	1600	0 445 120 433	1600
CRIN2-16	0 445 120 169		0 986 AD1 009		0 445 120 214	1600		
CRIN2-16	0 445 120 170		0 986 AD1 010	1600	0 445 120 224	1600		
CRIN2-16	0 445 120 191	1600						
CRIN2-16	0 445 120 200	1600						
CRIN2-16-BL	0 445 120 213	1600	0 986 AD1 007	1600				
CRIN2-16-BL	0 445 120 214	1600	0 986 AD1 009	1600				
CRIN2-16-BL	0 445 120 222	1600						

Mob/Whatsapp: +86 13410541523 Email : ruby@shumatt.com Tel: +8675523215133 Website : www.shumatt.com

© 2022 Shenzhen Shumatt Technology Co., Ltd

4 / 15

SHUMATT

Shenzhen Shumatt Technology Co., Ltd

al b

 $\mathcal{A}^{(0)}$

- 2 ¹¹ - 2 ¹¹ - 2 ¹¹	2011 (March 1997)		0	 Multi Multi Multi	- 1961 - 1964	
0 445 120 224	1600	0 986 AD1 010	1600			
0 445 120 226	1600	0 986 AD1 039	1600	0 445 120 433	1600	
0 445 120 227	1600					
0 445 120 228	1600					
0 445 120 244	1600					
0 445 120 260	1600					
0 445 120 324	1600					
0 445 120 331	1600					
0 445 120 343	1600					
0 445 120 344	1600					
0 445 120 357	1600			0 445 120 446	1600	
0 445 120 379	1600			0 445 120 429	1600	
0 445 120 380	1600			0 445 120 427	1600	
0 445 120 410	1600			0 445 120 436		
0 445 120 459	1600					
0 445 120 468						
0 445 120 530						
	0 445 120 226 0 445 120 227 0 445 120 228 0 445 120 244 0 445 120 260 0 445 120 324 0 445 120 331 0 445 120 343 0 445 120 343 0 445 120 344 0 445 120 357 0 445 120 379 0 445 120 380 0 445 120 410 0 445 120 459 0 445 120 468 0 445 120 530	0 445 120 224 1600 0 445 120 226 1600 0 445 120 227 1600 0 445 120 228 1600 0 445 120 244 1600 0 445 120 260 1600 0 445 120 324 1600 0 445 120 324 1600 0 445 120 324 1600 0 445 120 331 1600 0 445 120 343 1600 0 445 120 343 1600 0 445 120 357 1600 0 445 120 379 1600 0 445 120 380 1600 0 445 120 380 1600 0 445 120 410 1600 0 445 120 459 1600 0 445 120 459 1600 0 445 120 459 1600 0 445 120 459 1600	0 445 120 224 1600 0 986 AD1 010 0 445 120 226 1600 0 986 AD1 039 0 445 120 227 1600 0 986 AD1 039 0 445 120 228 1600 0 986 AD1 039 0 445 120 228 1600 0 986 AD1 039 0 445 120 228 1600 0 986 AD1 039 0 445 120 228 1600 0 986 AD1 039 0 445 120 228 1600 0 986 AD1 039 0 445 120 244 1600 0 986 AD1 039 0 445 120 324 1600 0 986 AD1 039 0 445 120 324 1600 0 986 AD1 039 0 445 120 331 1600 0 986 AD1 039 0 445 120 343 1600 0 986 AD1 039 0 445 120 357 1600 0 986 AD1 039 0 445 120 379 1600 0 986 AD1 039 0 445 120 410 1600 0 986 AD1 039 0 445 120 459 1600 0 986 AD1 039 0 445 120 459 1600 0 986 AD1 039 0 445 120 459 1600 0 986 AD1 039 0 445 120 459 1600 0 986 AD1 039 0 445 120 459 1600 0 986 AD1 039 <td>0 445 120 224 1600 0 986 AD1 010 1600 0 445 120 226 1600 0 986 AD1 039 1600 0 445 120 227 1600 0 986 AD1 039 1600 0 445 120 228 1600 0 986 AD1 039 1600 0 445 120 228 1600 0 0 986 AD1 039 1600 0 445 120 228 1600 0 0 986 AD1 039 1600 0 445 120 228 1600 0 0 0 1600 0 0 445 120 260 1600 0 0 0 1600 0 0 1600 0 0 1600 0 0 1600 0 1600 0 1600 0 1600 0 1600 0 1600 0 1600</td> <td>0 445 120 226 1600 0 986 AD1 039 1600 0 445 120 433 0 445 120 227 1600 433 0 445 120 228 1600</td> <td>0 445 120 224 1600 0 986 AD1 010 1600 0 445 120 433 1600 0 445 120 226 1600 0 986 AD1 039 1600 0 445 120 433 1600 0 445 120 227 1600 0 986 AD1 039 1600 0 445 120 433 1600 0 445 120 228 1600 0 445 120 228 1600 0 445 120 260 1600</td>	0 445 120 224 1600 0 986 AD1 010 1600 0 445 120 226 1600 0 986 AD1 039 1600 0 445 120 227 1600 0 986 AD1 039 1600 0 445 120 228 1600 0 986 AD1 039 1600 0 445 120 228 1600 0 0 986 AD1 039 1600 0 445 120 228 1600 0 0 986 AD1 039 1600 0 445 120 228 1600 0 0 0 1600 0 0 445 120 260 1600 0 0 0 1600 0 0 1600 0 0 1600 0 0 1600 0 1600 0 1600 0 1600 0 1600 0 1600 0 1600	0 445 120 226 1600 0 986 AD1 039 1600 0 445 120 433 0 445 120 227 1600 433 0 445 120 228 1600	0 445 120 224 1600 0 986 AD1 010 1600 0 445 120 433 1600 0 445 120 226 1600 0 986 AD1 039 1600 0 445 120 433 1600 0 445 120 227 1600 0 986 AD1 039 1600 0 445 120 433 1600 0 445 120 228 1600 0 445 120 228 1600 0 445 120 260 1600

Mob/Whatsapp: +86 13410541523^{*} Email : ruby@shumatt.com Tel: +8675523215133 Website : <u>www.shumatt.com</u>

© 2022 Shenzhen Shumatt Technology Co., Ltd

 $S^{(i)}$

 $\langle S_{i}^{R} \rangle$

5 / 15

States C. 2 Phillippin <u>2</u>12,203,77 Shenzhen Shumatt Technology Co., Ltd SALER SHUMATT $2^{|\tilde{\mathcal{C}}|}$ CRIN2-16BL;CR/IPL24/ZERES20S 0 445 120 533 SPREAT SPUTTER SPUTTER 2.15⁶⁷¹ S^{2i} SPURST SPERAT STREET - AURA $\otimes^{N_{1}}$ Stower C $\otimes^{\mathbb{N}}$ SPURAC $\mathcal{D}^{[i]}$ SPANSON SPLITT SHUTTER 392.578 $\wp^{(0)}$ Stumpt. 39.30 $\mathcal{Q}^{(0)}_{i}$ SUMPS. States C 31^{3,200} $\otimes^{\mathbb{N}}$ SPACEMENT 518203777 $\mathcal{T}_{\mathcal{T}_{\mathcal{T}}}$ Mob/Whatsapp: +86 13410541523 Website : <u>www.shumatt.com</u> Tel: +8675523215133 SPERMEN $\mathcal{G}^{(i)}$ Email : ruby@shumatt.com

 $\otimes^{[0]}$

© 2022 Shenzhen Shumatt Technology Co., Ltd

 $S^{[i]}$

THE OWNER AND A

THE R. S. S. S. S. S.

-AMATA

-A.MATT

CAR ET ST. CT

NT FEED ALL

CARTIN

(3) F00RJ01692 Injector Assembly Part Number Common Writing

F00RJ01692, F00RJ01692, F 00R J01 692, F 00R J01 692, F00R J01 692, F00R J01 692, F00R J01 692, F00R J01692, F00R J01682, F00R J01682,

1.3.F00RJ01692 Injector Valve Assembly's Specifications and Dimensions Parameters

Valve Assembly Size: 13 cm*2 cm *2 cm

Valve Assembly Box Size: 14 cm *3 cm *3 cm

Valve Assembly Packing Size: 31 cm *12 cm

Valve Assembly Net Weight: 0.03kg

Valve Assembly Gross Weight: 0.03kg

Valve Assembly Quality: China Made Brand New Injector Valve Assembly

Valve Assembly MOQ: 4 PCS

1.4.F00RJ01692 Injector Valve Assembly's Quality Control

(1) Valve Assembly Testing

All parts of the injector valve assembly are subjected to precision testing, high temperature testing, low temperature testing, withstand pressure testing, leakage testing, durability testing, and various working conditions testing.

(2) Injector Valve Assembly Inspection

The factory inspection of the injector valve assembly is undergone full inspection, random inspection, and batch inspection three inspections. Different brands of test benches are used to test the same injector valve assembly for a total of no less than three times for factory inspection, and the fuel injector installation testing environment are progressed in dust-free workshop.

(3) Injector Valve Assembly Installation

When matching the valve cap and valve steam, Shumatt strictly complies with the standard of valve cap and valve stem clearance technical indicators to ensure that each valve assembly meets the factory standards and use standards.

1.5.F00RJ01692 Injector Valve Assembly's Customized Service

(1) Valve Assembly's Customized Service: Meet the customized needs of OEM manufacturers for shell lettering, logo engraving, injector internal packaging, injector external packaging and labels customized, etc.



Mob/Whatsapp: +86 13410541523 Email : <u>ruby@shumatt.com</u> © 2022 Shenzhen Shumatt Technology Co., Ltd



(2) Valve Assembly's Customized Service Requirements:

Customized valve assembly box are no less than 100 pieces.

Customized valve assembly groove no less than 100 pieces.

The purchased of customized valve assembly are no less than 1000 pieces.

The purchased of customized valve cap engraving contents are no less than 1000 pieces.

The purchased of customized valve colors are no less than between 1000 -10000 pieces.

Customized products involve the need of specify logo, the OEM manufacturer needs to provide trademark authorization and the sample of logo image file.

A Once the customized injector valve assembly is sold, it can not be returned or exchanged if there is no quality problems.

1.6.F00RJ01692 Injector Valve Assembly's Packing List

(1) Valve	Assembly's spare parts list	ANT ANT ANT AND	AT ADAT ADAT ADAT A
Serial Serial Number	ar ar ar i	2	3 SLL SLL SLL
Structure Image	and the shamat	Street Street	
at start at	18	d ^{el} sur sur st ^{el}	
Name	Injector Valve Assembly	Valve Assembly Anti-rust Paper	Valve Assembly Box (Square is optional)
Description	Valve Assembly Part Number F00RJ01692	Prevent the valve assembly from rusting	Protect the valve assembly from being damaged by colliding
Serial Serial Number	si s	5 Star Star	21° - 21° - 21°
SHUDATT SHU Image SHUDATT SHU			
Name	Valve Assembly Box (Cylindrical is optional)	VCI Anti-rust Bag	and a state of the
Description	Protect the valve assembly from being damaged by colliding	Prevent the valve assembly from rusting	

A Minors are prohibited from using the injector valve assembly, valve assembly anti-rust paper, valve assembly box, and VCI anti-rust bag to avoid personal injury.

The valve assembly box is recyclable and can be reused.

VCI anti-rust bag is non-degradable material, please dispose of it properly after use.

1.7.F00RJ01692 Injector Valve Assembly's Warranty Instructions

(1) . Valve Assembly Warranty Conditions and Instructions

It is necessary to provide pictures, videos, or test reports detected by the injector valve assembly inspection equipment when the valve assembly is abnormal during use as evidence to feed back to the

salesman.

Abnormal conditions are properly explained such as: 1.Smoke, 2. Engine shake, 3. Difficulty starting SP. FR SAUTO -29.⁵⁰¹ the engine, 4. Engine noise, 5. oil leakage etc.

(2) . Valve Assembly Warranty Coverage

Within 15 days after customer receives the FOORJ01692 injector valve assembly, if there is a performance failure and the product has no appearance damage, customer can choose to replace it or The repair it; 15 N

18 C -

10 B

100

If the F00RJ01692 injector valve assembly has performance problems during the warranty period (3 months), and it is confirmed that it is product's problems after testing, you can contact our salesmen to replace the same model or a reworked product with the same performance for free; de Ca

If the injector house has obvious scratches, it can only be repaired and it will be returned as it is if the product is confirmed to be fault-free. Then Then

STREET. 1720 and a contract STORY .

(3) . Injector Valve Assembly Out of Warranty Coverage The warranty period has avoired

The warranty period has expired.

Injector valve assembly failure caused by high temperature, high pressure, humidity, rain and snow, saline-alkali land, earthquake, and used in abnormal environment.

Injector valve assembly damage caused by man-made reasons (throwing, strong magnetic field 33090 330.81 magnetization, set fire). 35⁹⁹⁴

Injector valve assembly failure or injector damage caused by non-injector design, technology, manufacturing, quality and other issues.

Injector valve assembly failure due to system pressure exceeding system approved pressure.

Injector valve assembly failure caused by system voltage exceeding approved voltage.

Injector valve assembly failure caused by impurities (water, lead, aluminum powder, iron powder, sulfide) in the system fuel exceeding the standard requirements.

Injector valve assembly failure caused by not installing according to the tightening torque specified in the vehicle engine maintenance manual (the tightening torque is too large or too small).

Injector valve assembly failure caused by not following the installation angle specified in the injector maintenance manual.

Injector valve assembly failure caused by not following the cleaning requirements specified in the injector maintenance manual.

Injector valve assembly failure caused by failure to replace consumable parts as specified in the STREET injector maintenance manual. 39.00 - A.

1.8.F00RJ01692 Injector Valve Assembly's Manufacturer

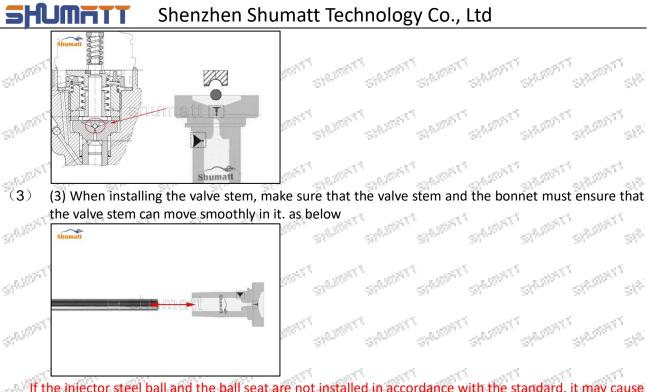
Injector Valve Assembly's Manufacturer: Shenzhen Shumatt Technology Co.,Ltd

2.F00RJ01692 Injector Valve Assembly Technical Support

2.1.F00RJ01692 Injector Valve Assembly's Installation Precautions

- SALES F to make the stains, dust, rust-proof oil oxides, paraffin base, naphthenic base, intermediate base, salt, lead naphthenate, zinc naphthenate, sodium netrolection is the state of the state Clean the injector valve assembly in an ultrasonic cleaner for 3-5 minutes before installation, so as sulfonate, calcium petroleum sulfonate, tallow diamine trioleate, rosin amine on the surface of the valve assembly fall off. 155 12 120 100 d Chi 10 B
- (2) Use compressed air to clean the cleaning fluid attached to the surface of the valve assembly after cleaning, and clean it up to the standard of use, as below an ر ^{تاری}تین

Mob/Whatsapp: +86 13410541523 Email : ruby@shumatt.com © 2022 Shenzhen Shumatt Technology Co., Ltd



If the injector steel ball and the ball seat are not installed in accordance with the standard, it may cause serious damage to the injector valve assembly

2.2.F00RJ01692 Injector Valve Assembly Replacement Conditions

(1) Valve Cap

Under the microscope, magnify 20 times to check that the oil inlet hole of the valve cap and the oil return hole of the bonnet are not worn, grooved, scratched, damaged, rusted or dented.



inject oil

▲ The side inlet hole is blocked causing the injector to establish the pressure chamber and the injector to function normally

Wear of the cap cavity can cause the injector to work properly when the injector is badly delayed.

68⁵⁸

(2) Valve Rod

Microscope amplification 20 times, check the valve rod for wear, not smooth surface color, rust

Stor Barriel State	States States	
SIN DESIGNATION OF THE	SPLERAT	
The valve stem is worn out and needs to be replaced	The valve stem surface is not smooth and colorless, and it needs to be	The valve stem is rusty and needs to be replaced

replaced

▲ The excessive clearance between the stem wear and the housing and between the cap causes an injector delay

▲ The valve stem lag will cause the injector to start the solenoid to start, and the oil needle can not return quickly after the nozzle is opened

▲ Check the injector components before replacing the injector valve assembly according following the injector service manual to avoid further damage to the injector valve assembly.

2.3.F00RJ01692 Valve assembly Technical Support Obtaining Methods

(1) Valve assembly Technical file, visit <u>http://shumatt.com</u> to get the technical File
 (2) Injector Technical Videos

 Facebook:
 Visit https://www.facebook.com/hison.li constantly follow can get more information.

 YouTube:
 https://www.youtube.com/channel/UCByvYBx7VjV mAfxh Hu-aw to get the technical videos, constantly follow can get more information.

Shumatt: Visit <u>http://shumatt.com</u> to get the technical videos.

(3) Valve Assembly Information Query Software

TruckBook Parts EPC APP, Android/Apple App Store download and install, visit <u>http://shumatt.com</u> to get the download and installation tutorial

(4) Search The valve assembly test data through TruckBook Parts EPC APP.

3.F00RJ01692 Valve Assembly's Purchase and Delivery.

3.1.F00RJ01692 Valve Assembly Purchase Payment Terms

Payment Terms: T/T, PayPal, Alipay, WeChat

Please contact our salesmen for specific payment information.

3.2.F00RJ01692 Valve assembly's Main Sales Market.

Valve assembly main sales markets: Asia, Europe, North America, South America, Africa etc.

3.3.F00RJ01692 Valve assembly's Declaration Requirements

Shumatt can assist customers to provide the following documents for import customs clearance: contract, invoice, packing list, bill of lading, insurance policy, certificate of origin, etc.

3.4.F00RJ01692 Valve Assembly's Shipping Ways

Destination in China areas: SF Express, Debon Express, the corresponding logistics company can be provided according to customer requirements in special cases.

Destinations out of China's areas: DHL, UPS, FedEx, TNT air, ocean or other shipping methods required by customers.

store store

3.5.F00RJ01692 Valve Assembly's Lead Time

Lead time: Send out within 3 - 7 working days after receiving payment (Except for special products and special cases).

3.6.F00RJ01692 Valve Assembly's Logistics Time for Destination Out of China's Areas

SHUMATT **DHL Logistics Time:**

Country or Region of Departure	Hong Kong, China	Other Countries or Regions of Asia	Australia and New Zealand	Europe	America	Other Countries
China's Mainland	7 Days	7 Days	8 Days	8 Days	8-12 Days	7-10 Days

Country of Destination	Estimated Arrival Time	Country of Destination	Estimated Arrival Time	Country of Destination	Estimated Arrival Time
Japan	3 Days	UK	5-7 Days	Egypt	5-7 Days
Turkey	5-7 Days	Singapore	3 Days	Switzerland	5-7 Days
Bahrain	5-7 Days	Latvia	7-10 Days	New Zealand	7-10 Days
Sri Lanka	5-7 Days	Thailand	3 Days	Austria	5-7 Days
Romania	5-7 Days	Vietnam	3-5 Days	Estonia	5-7 Days
Malaysia	3-5 Days	Israel	5-7 Days	Mexico	7-10 Days
France	5-7 Days	America	5-7 Days	United Arab Emirates	5-7 Days
Italy	5-7 Days	Netherlands	5-7 Days	Bengal	7-10 Days
Lebanon	5-7 Days	Philippine	3-5 Days	Greece	7-10 Days
South Korea	3 Days	Spain	5-7 Days	Myanmar	5-7 Days
Canada	5-7 Days	Germany	5-7 Days	Saudi Arabia	7-10 Days
Portugal	5-7 Days	Australia	5-7 Days	South Africa	7-10 Days
Denmark	5-7 Days	Belgium	5-7 Days	Ukraine	Z-10 Days
State State	7-10 Days	Qatar	7-10 Days	Poland Street	5-7 Days
Indonesia	3-5 Days	Morocco	7-10 Days	Pakistan	7-10 Days
Kuwait	7-10 Days	the state states	19.50 mar 19.50	all all all	the states of

The logistics time is for reference only, subjects are according to the actual arrival.

3.7.F00RJ01692 Valve Assembly's Packing

Domestic express packaging: Usually wrapped in waterproof scotch tape, such as picture No.2. International express packaging: Wrapped with waterproof yellow tape After wrapping the black SAL TR 539.30¹⁸ CALES! CALLON -1913¹³ ar.190 protective film, such as picture No. 3.


Pallet Shipping: Use fumigation free and recycling trays that meet export requirements, and use white wrapping protective film to wrap and bind with cable ties for the outside, such as picture No. 4, Also, the products can be packaged according to customers' requirements. -3150

The packing tray is made of plastic and can be recycled.

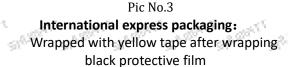
9595⁷⁵ A Transparent tape, yellow tape, black wrapping protective film, white wrapping protective film are non-degradable materials, please dispose of them properly.

Minors are prohibited from using transparent tape, yellow tape, black wrapping protective film, and white wrapping protective film to avoid personal injury.





Pic No.2 Domestic express packaging: Wrapped by Transparent tape





Pic No.4

Pallet Shipping: Use pallet that meet export requirements, and use white wrapping protective film to wrap and bind with cable ties

-ALTER . 4.F00RJ01692 Valve Assembly's Storage Standard

(1) Choose a suitable storage place

an star

The warehouse and cargo yard where the fuel injector is stored should be kept clean and dry, and away from the factory buildings that generate harmful gases and dust; do not mix with acid, alkali, salt and other substances; the storage place should have a good drainage system; the cargo yard should be flattened with gravel or furnace ash etc. to enhance the water permeability of the surface layer to keep the reservoir area dry.

at 194

(2) Strict requirements of warehousing

and a Strict inspections should be carried out when the fuel injectors are put into storage, the surface cleaning work should be done well to remove water traces, oil stains, ash and other dirt, remove the rust and do anti-rust treatment in time. Packaged injectors must be protected from damage.

1997

(3) Keep the warehouse dry and preventing moisture

The relative humidity is usually below 70% for the fuel injectors placed in the room, and the corrosion of the fuel injectors is significantly reduced.

Injectors must be stored in the warehouse, and they are forbidden to store in the same warehouse with commodities with high water content. and and a start and a start

(4) Stack Properly

Mob/Whatsapp: +86 13410541523 Email: ruby@shumatt.com © 2022 Shenzhen Shumatt Technology Co., Ltd

After the injector is exposed to rain, the corrosion rate will increase significantly. The purpose of sealing is to isolate the injector from rainwater and humid air, so the warehouse window should be checked in time to avoid rainwater entering the warehouse

If the fuel injector package is damaged, it should be repaired or replaced; when the package is damp, the packaging material should be dried; if the original anti-corrosion and oil applied at the factory is found to be damaged or dried up, it should be cleaned and re-applied oil in time.

It is forbidden to leave the injector exposed in the air for a long time.

It is forbidden to store acid, alkali, salt and other substances together with the injector.

The unpacked fuel injector must be rust-proof during secondary storage.

5. Company Information

 3^{0}



Telephone: +86-755-23215133

Email: ruby@shumatt.com

Website: www.shumatt.net

Shenzhen Office: 11-12, Floor 14, Building 13, Qinchengda Building, Exit A, Honglang North Subway Station, Bao'an District, Shenzhen, China's Mainland

Shenzhen Office: Room 428-430, Building B, Huafeng Zhigu Technology Industrial Park, Exit B, Fuyong Metro Station, Bao'an District, Shenzhen, China's Mainland

Hong Kong Office: Jianfa Street Industrial Zone, Tuen Mun, New Territories, Hong Kong, China

After-sales Service Address: Please contact our salesmen to obtain and provide the corresponding product maintenance reasons (Reference: <u>1.7.F00RJ01692 Injector Valve Assembly's Warranty Instructions</u>)

5.2. Sales-men's Contact Information

1	Ruby	+86-13410541523	ruby@shumatt.com	Hison Li	Hison Li
2	lvy	+86-18025309821	sales@shumatt.com	Ivy Shumatt	Shumatt IVY
3)(Rebecca	+86-18025349821	sales01@shumatt.com	Rebecca SHUMATT	SHUMATT Rebecca
4	Janny	+86-18028749821	sales02@shumatt.com	Janny shumatt	Janny Shumatt
5	Sam	+86-13316859821	Sales8@shumatt.com	Shumatt Sam	Sam Shumatt
6 . 3	Natalie	+86- 18938945856	sales15@shumatt.com	Shumatt Natalie	Lin Natalie
7	Ada 🖌	+86-1342286353	sales5@shumatt.com	Shumatt Ada	Ada Shumatt
8	Hison Li	+86-18318811871	web@shumatt.com	Hison Li	Hison Li
9	Mecca	+86-18938948618	sales11@shumatt.com	Shumatt Mecca	Shumatt Mecca
10	Eric	+86 18319033618	sales3@shumatt.com	de de	100 100
11	Wayne (Joaquín en español)	+86-13316959821	wayne@shumatt.com	shumattwayne	Wayne Shumatt
12	Sylvia	+86 18312499884	sales6@shumatt.com	n - 192 - 19	and the second

6. Copyright Statement

The copyright of any contents *"FOORJO1692 valve assembly technical file"* (including but not limited to parameters, data, text, charts, images, sounds or videos, etc.) provided in *"FOORJO1692 Valve assembly Technical File"* belong to Shenzhen Shumatt Technology Co., Ltd. Without the prior written permission of Shenzhen Shumatt Technology Co., Ltd., you are not allowed to modify any contents in *"FOORJO1692 Valve assembly Technical File"* in any way. At the same time, any conditions to spread, re-post, display the contents of *"FOORJO1692 Valve assembly Technical File"* in any way. At the same time, any conditions to spread, re-post, display the contents of *"FOORJO1692 Valve assembly Technical File"* should indicate that the cited article is from Shenzhen Shumatt Technology Co., Ltd., Any actions failure to follow above conditions to use *"FOORJO1692 Valve assembly Technical File"* will violate the *"Copyright Law of the People's Republic of China"* and other laws and regulations and the provisions of relevant international conventions.

519.20³

A.

 $\otimes^{\mathbb{N}}$